Amador County Unified 2021-22 Q2



| Object Code | Year to Date (YT D) Expenditure | YT D Forecast | % Expended of YTD Forecast | Project Budget | % Expended of Project Budget | Budget Remaining |
|---|------------------------------------|------------------|-------------------------------------|-------------------|------------------------------|---------------------|
| 1000 - Instructional Salaries | \$146,406 | \$143,560 | 101.98% | \$478,534 | 30.59% | \$332,128 |
| 2000 - Non-Instructional Salaries | \$24,801 | \$48,282 | 51.37% | \$160,940 | 15.41% | \$136,139 |
| 3000 - Employee Benefits | \$49,716 | \$38,600 | 128.8% | \$128,668 | 38.64% | \$78,952 |
| 4000 - Supplies and Materials | \$2,145 | \$38,034 | 5.64% | \$126,780 | 1.69% | \$124,635 |
| 5000 - Other Operating Expenses and Services | \$78,721 | \$24,474 | 321.65% | \$81,581 | 96.49% | \$2,860 |
| 6000 - Capital Outlay | \$0 | \$0 | 100% | \$0 | 100% | \$0 |
| 7000 - Other Outgo | \$0 | \$0 | 100% | \$0 | 100% | \$0 |
| Indirect Costs | \$16,684 | \$14,648 | 113.9% | \$48,825 | 34.17% | \$32,141 |
| Totals | \$318,473 | \$307,598 | 103.54% | \$1,025,328 | 31.06% | \$706,855 |

Additional Comments

Amador Adult Education continues to work on the job of community partnerships. Recently we have \had meetings for workforce readiness with Harrah's casino in lone for a culinary course, the local Veterans Administration for courses in workforce preparation classes, and the local school district for school bus driver education. We are also building other customer service courses via the CASAS program as well an individualized math curriculum and a 2.5 credit workforce readiness ELa class. This work is in addition to providing ESL, GED prep and Testing center hours, Instructional assistant courses, and HSD classes.

Allocation Year 2019-20 Closeout

I have reviewed the fiscal reports for my agency and confirmed that all funds for this allocation year have been spent.

2019-20 Reverted Funds:

Center Joint Unified 2021-22 Q2

Submitted by David French
Approved by Patricia Oliva

| Object Code | Year to Date (YTD) Expenditure | YT D Forecast | % Expended of YTD Forecast | Project Budget | % Expended of Project Budget | Budget Remaining |
|---|-----------------------------------|------------------|----------------------------|-------------------|---------------------------------------|---------------------|
| 1000 - Instructional Salaries | \$62,431 | \$52,500 | 118.92% | \$175,000 | 35.67% | \$112,569 |
| 2000 - Non-Instructional Salaries | \$12,781 | \$9,600 | 133.14% | \$32,000 | 39.94% | \$19,219 |
| 3000 - Employee Benefits | \$17,099 | \$15,000 | 113.99% | \$50,000 | 34.2% | \$32,901 |
| 4000 - Supplies and Materials | \$69 | \$20,370 | 0.34% | \$67,899 | 0.1% | \$67,830 |
| 5000 - Other Operating Expenses and Services | \$1,846 | \$8,740 | 21.12% | \$29,133 | 6.34% | \$27,287 |
| 6000 - Capital Outlay | \$0 | \$0 | 100% | \$0 | 100% | \$0 |
| 7000 - Other Outgo | \$0 | \$0 | 100% | \$0 | 100% | \$0 |
| Indirect Costs | \$4,711 | \$5,311 | 88.71% | \$17,702 | 26.61% | \$12,991 |
| Totals | \$98,937 | \$111,520 | 88.72% | \$371,734 | 26.61% | \$272,797 |

Corrective Action Plan *

Enrollment numbers fell far below projections, and so our projected budget was above our actual costs. We have determined that our program has been in declining enrollment for some years, and that programs in the surrounding areas provide all the courses that we have been able to offer, and so we are closing our program. We are working carefully with local, state, and federal agencies to account for funds and return unspent monies.

Additional Comments

Not Entered

Allocation Year 2019-20 Closeout

I have reviewed the fiscal reports for my agency and confirmed that all funds for this allocation year have been spent.

2019-20 Reverted Funds:

Davis Joint Unified 2021-22 Q2

Submitted by Grace Sauser

Approved by Patricia Oliva

| Object Code | Year to Date (YTD) Expenditure | YT D Forecast | % Expended of YTD Forecast | Project Budget | % Expended of Project Budget | Budget Remaining |
|---|-----------------------------------|------------------|----------------------------|-------------------|---------------------------------------|---------------------|
| 1000 - Instructional Salaries | \$68,406 | \$84,000 | 81.44% | \$210,000 | 32.57% | \$141,594 |
| 2000 - Non-Instructional Salaries | \$39,261 | \$40,000 | 98.15% | \$100,000 | 39.26% | \$60,739 |
| 3000 - Employee Benefits | \$36,291 | \$35,419 | 102.46% | \$88,548 | 40.98% | \$52,257 |
| 4000 - Supplies and Materials | \$5,528 | \$18,133 | 30.49% | \$45,332 | 12.19% | \$39,804 |
| 5000 - Other Operating Expenses and Services | \$31,855 | \$17,600 | 180.99% | \$44,000 | 72.4% | \$12,145 |
| 6000 - Capital Outlay | \$0 | \$0 | 100% | \$0 | 100% | \$0 |
| 7000 - Other Outgo | \$0 | \$9,758 | 0% | \$24,394 | 0% | \$24,394 |
| Indirect Costs | \$0 | \$0 | 100% | \$0 | 100% | \$0 |
| Totals | \$181,341 | \$204,910 | 88.5% | \$512,274 | 35.4% | \$330,933 |

Additional Comments

DACE continues to offer classes in 4 CAEP program areas (ASE, ESL, CTE, Workforce Prep). We have been delayed in starting our Nursing Assistant program this year due to instructor availability and the Omicron surge, but plan to start within the next month. DACE also went through WASC accreditation this Fall and is awaiting our results from the committee. We have many new staff members this year, so that coupled with the readjustment to having classes back in person has led to a slower start than normal, but enrollment has been picking up and things look promising for the future.

Allocation Year 2019-20 Closeout

I have reviewed the fiscal reports for my agency and confirmed that all funds for this allocation year have been spent.

2019-20 Reverted Funds:

\$0

El Dorado Co. Office of Education

2021-22 Q2

Submitted by Carey Buchanan

Approved by Patricia Oliva

| Object Code | Year to Date (YT D) Expenditure | YT D Forecast | % Expended of YTD Forecast | Project Budget | % Expended of Project Budget | Budget Remaining |
|---|------------------------------------|------------------|----------------------------|-------------------|---------------------------------------|---------------------|
| 1000 - Instructional Salaries | \$38,941 | \$41,980 | 92.76% | \$144,760 | 26.9% | \$105,819 |
| 2000 - Non-Instructional Salaries | \$12,418 | \$7,307 | 169.94% | \$25,198 | 49.28% | \$12,780 |
| 3000 - Employee Benefits | \$15,564 | \$16,243 | 95.82% | \$56,010 | 27.79% | \$40,446 |
| 4000 - Supplies and Materials | \$3,616 | \$1,392 | 259.77% | \$4,800 | 75.33% | \$1,184 |
| 5000 - Other Operating Expenses and Services | \$33,751 | \$13,622 | 247.77% | \$46,972 | 71.85% | \$13,221 |
| 6000 - Capital Outlay | \$0 | \$0 | 100% | \$0 | 100% | \$0 |
| 7000 - Other Outgo | \$0 | \$0 | 100% | \$0 | 100% | \$0 |
| Indirect Costs | \$5,215 | \$4,027 | 129.49% | \$13,887 | 37.55% | \$8,672 |
| Totals | \$109,505 | \$84,572 | 129.48% | \$291,627 | 37.55% | \$182,122 |

Additional Comments

Our supplies exceeded our projection. There will be a transfer of funds at a later date to cover these costs.

Allocation Year 2019-20 Closeout

I have reviewed the fiscal reports for my agency and confirmed that all funds for this allocation year have been spent.

2019-20 Reverted Funds:

\$0

Elk Grove Unified 2021-22 Q2

Submitted by Angela Rodriguez

Approved by Patricia Oliva

| Object Code | Year to Date (YT D) Expenditure | YT D Forecast | % Expended of YTD Forecast | Project Budget | % Expended of Project Budget | Budget Remaining |
|---|------------------------------------|------------------|----------------------------|-------------------|------------------------------|---------------------|
| 1000 - Instructional Salaries | \$211,835 | \$233,200 | 90.84% | \$466,399 | 45.42% | \$254,564 |
| 2000 - Non-Instructional Salaries | \$210,691 | \$316,370 | 66.6% | \$632,740 | 33.3% | \$422,049 |
| 3000 - Employee Benefits | \$178,278 | \$289,188 | 61.65% | \$578,375 | 30.82% | \$400,097 |
| 4000 - Supplies and Materials | \$5,800 | \$392,479 | 1.48% | \$784,957 | 0.74% | \$779,157 |
| 5000 - Other Operating Expenses and Services | \$77,515 | \$59,701 | 129.84% | \$119,401 | 64.92% | \$41,886 |
| 6000 - Capital Outlay | \$0 | \$0 | 100% | \$0 | 100% | \$0 |
| 7000 - Other Outgo | \$37,152 | \$44,582 | 83.33% | \$89,164 | 41.67% | \$52,012 |
| Indirect Costs | \$34,206 | \$64,547 | 52.99% | \$129,094 | 26.5% | \$94,888 |
| Totals | \$755,477 | \$1,400,065 | 53.96% | \$2,800,130 | 26.98% | \$2,044,653 |

Corrective Action Plan *

EGACE has been down several key positions since the start of the school year due to a teacher shortage and retirements. We are in the process of hiring four teachers, a school secretary, a fiscal tech and a custodian. We plan are continuing to look for teachers as we expand our academic and workforce training offerings. We are also exploring technology to help support hybrid classes and plan on purchasing technology equipment in Q3.

Additional Comments

Not Entered

Allocation Year 2019-20 Closeout

I have reviewed the fiscal reports for my agency and confirmed that all funds for this allocation year have been spent.

2019-20 Reverted Funds:

Folsom-Cordova Unified 2021-22 Q2

Submitted by Rhonda Balmain

Approved by Patricia Oliva

| Object Code | Year to Date (YTD) Expenditure | YT D Forecast | % Expended of YTD Forecast | Project Budget | % Expended of Project Budget | Budget Remaining |
|---|-----------------------------------|------------------|----------------------------|-------------------|---------------------------------------|---------------------|
| 1000 - Instructional Salaries | \$165,804 | \$126,163 | 131.42% | \$420,543 | 39.43% | \$254,739 |
| 2000 - Non-Instructional Salaries | \$109,535 | \$69,748 | 157.04% | \$232,493 | 47.11% | \$122,958 |
| 3000 - Employee Benefits | \$85,088 | \$54,652 | 155.69% | \$182,174 | 46.71% | \$97,086 |
| 4000 - Supplies and Materials | \$28,418 | \$9,156 | 310.38% | \$30,520 | 93.11% | \$2,102 |
| 5000 - Other Operating Expenses and Services | \$8,831 | \$3,573 | 247.16% | \$11,910 | 74.15% | \$3,079 |
| 6000 - Capital Outlay | \$0 | \$0 | 100% | \$0 | 100% | \$0 |
| 7000 - Other Outgo | \$0 | \$0 | 100% | \$0 | 100% | \$0 |
| Indirect Costs | \$0 | \$0 | 100% | \$0 | 100% | \$0 |
| Totals | \$397,676 | \$263,292 | 151.04% | \$877,640 | 45.31% | \$479,964 |

Additional Comments

Continuing through the 2nd quarter of 2021-22, Folsom Cordova Adult School offered courses in English as a Second Language (ESL), Adult Basic Education (ABE), Adult Secondary Education (ASE): High School Diploma, HiSET preparation and HiSET testing services; workforce training, and Career Technical Education (CTE). We offered in-person and online classes. Funds were spent on salaries, supplies, educational materials. We include professional development and staff meetings to support teachers and to improve programs. We will continue to add classes as enrollment increases. In addition, we are focusing on a Marketing plan to increase enrollment.

Status

Allocation Year 2019-20 Closeout

I have reviewed the fiscal reports for my agency and confirmed that all funds for this allocation year have been spent.

2019-20 Reverted Funds:

Galt Joint Union High 2021-22 Q2



| Object Code | Year to Date (YTD) Expenditure | YT D Forecast | % Expended of YTD Forecast | Project Budget | % Expended of Project Budget | Budget Remaining |
|---|-----------------------------------|------------------|----------------------------|-------------------|---------------------------------------|---------------------|
| 1000 - Instructional Salaries | \$39,745 | \$60,183 | 66.04% | \$133,740 | 29.72% | \$93,995 |
| 2000 - Non-Instructional Salaries | \$43,784 | \$49,077 | 89.21% | \$109,060 | 40.15% | \$65,276 |
| 3000 - Employee Benefits | \$29,244 | \$36,806 | 79.46% | \$81,790 | 35.75% | \$52,546 |
| 4000 - Supplies and Materials | \$605 | \$28,484 | 2.12% | \$63,297 | 0.96% | \$62,692 |
| 5000 - Other Operating Expenses and Services | \$2,959 | \$9,234 | 32.04% | \$20,520 | 14.42% | \$17,561 |
| 6000 - Capital Outlay | \$0 | \$0 | 100% | \$0 | 100% | \$0 |
| 7000 - Other Outgo | \$0 | \$0 | 100% | \$0 | 100% | \$0 |
| Indirect Costs | \$0 | \$8,100 | 0% | \$18,000 | 0% | \$18,000 |
| Totals | \$116,337 | \$191,883 | 60.63% | \$426,407 | 27.28% | \$310,070 |

Corrective Action Plan *

Budget code 4000 - second semester ordering will show up in Q3 & Q4 Budget code 5000 - GED curriculum contract PO has been turned in but has not been processed to be reflected in quarter reporting. Overages in 4000 & 5000 will be reallocated towards creation of a Maker's Lab & Science Lab.

Additional Comments

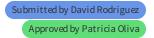
Not Entered

Allocation Year 2019-20 Closeout

I have reviewed the fiscal reports for my agency and confirmed that all funds for this allocation year have been spent.

2019-20 Reverted Funds:

Natomas Unified 2021-22 Q2



| Object Code | Year to Date (YTD) Expenditure | YT D Forecast | % Expended of YTD Forecast | Project Budget | % Expended of Project Budget | Budget Remaining |
|---|-----------------------------------|------------------|----------------------------|-------------------|---------------------------------------|---------------------|
| 1000 - Instructional Salaries | \$21,100 | \$33,306 | 63.35% | \$111,021 | 19.01% | \$89,921 |
| 2000 - Non-Instructional Salaries | \$32,038 | \$24,019 | 133.39% | \$80,062 | 40.02% | \$48,024 |
| 3000 - Employee Benefits | \$19,165 | \$19,401 | 98.79% | \$64,669 | 29.64% | \$45,504 |
| 4000 - Supplies and Materials | \$2,712 | \$20,485 | 13.24% | \$68,283 | 3.97% | \$65,571 |
| 5000 - Other Operating Expenses and Services | \$8,160 | \$8,922 | 91.46% | \$29,739 | 27.44% | \$21,579 |
| 6000 - Capital Outlay | \$0 | \$0 | 100% | \$0 | 100% | \$0 |
| 7000 - Other Outgo | \$0 | \$5,306 | 0% | \$17,688 | 0% | \$17,688 |
| Indirect Costs | \$0 | \$0 | 100% | \$0 | 100% | \$0 |
| Totals | \$83,175 | \$111,439 | 74.64% | \$371,462 | 22.39% | \$288,287 |

Corrective Action Plan *

Our program didn't begin until September 7, 2021. Also this year for the 1st semester we are not offering the ILS class due to programming issues with the instructor. In this quarter we lost paying for two IA's as well as the instructor. We have not been able to hire a Spanish GED instructor which we hope to have in place for the Spring term. We just opened another beginning ESL level I class. This teacher salary will be shown in quarters 3 and 4. Moving forward, we will be close to normal expenditures.

Additional Comments

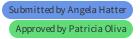
Not Entered

Allocation Year 2019-20 Closeout

I have reviewed the fiscal reports for my agency and confirmed that all funds for this allocation year have been spent.

2019-20 Reverted Funds:

Sacramento City Unified 2021-22 Q2



| Object Code | Year to Date (YT D) Expenditure | YT D Forecast | % Expended of YTD Forecast | Project Budget | % Expended of Project Budget | Budget Remaining |
|---|------------------------------------|------------------|----------------------------|-------------------|--|---------------------|
| 1000 - Instructional Salaries | \$207,444 | \$153,440 | 135.2% | \$511,466 | 40.56% | \$304,022 |
| 2000 - Non-Instructional Salaries | \$95,255 | \$58,624 | 162.48% | \$195,413 | 48.75% | \$100,158 |
| 3000 - Employee Benefits | \$192,555 | \$154,789 | 124.4% | \$515,963 | 37.32% | \$323,408 |
| 4000 - Supplies and Materials | \$3,284 | \$7,049 | 46.59% | \$23,498 | 13.98% | \$20,214 |
| 5000 - Other Operating Expenses and Services | \$17,044 | \$58,617 | 29.08% | \$195,391 | 8.72% | \$178,347 |
| 6000 - Capital Outlay | \$0 | \$0 | 100% | \$0 | 100% | \$0 |
| 7000 - Other Outgo | \$0 | \$0 | 100% | \$0 | 100% | \$0 |
| Indirect Costs | \$0 | \$0 | 100% | \$0 | 100% | \$0 |
| Totals | \$515,582 | \$432,519 | 119.2% | \$1,441,731 | 35.76% | \$926,149 |

Additional Comments

Quarter 2 enrollment continues to increase steadily, maintaining full enrollment in ESL, ABE, HSE, and Adult with Developmental Disabilities instruction. However, the enrollments for SCUSD CTE programs are lower than anticipated. COVID-19 (Sacramento City Unified School District) future quarter enrollments may be negatively affected by COVID-19 compliance report requirements. Students are required to submit proof of vaccination or have an approved exception with weekly COVID-19 testing for enrollment.

Allocation Year 2019-20 Closeout

I have reviewed the fiscal reports for my agency and confirmed that all funds for this allocation year have been spent.

2019-20 Reverted Funds:

Sacramento Co. Office of Education 2021-22 Q2

Submitted by Patricia Oliva Approved by Patricia Oliva

| Object Code | Year to Date (YTD) Expenditure | YT D Forecast | % Expended of YTD Forecast | Project Budget | % Expended of Project Budget | Budget Remaining |
|---|-----------------------------------|------------------|----------------------------|-------------------|---------------------------------------|---------------------|
| 1000 - Instructional Salaries | \$163,667 | \$88,019 | 185.94% | \$293,398 | 55.78% | \$129,731 |
| 2000 - Non-Instructional Salaries | \$36,312 | \$25,568 | 142.02% | \$85,226 | 42.61% | \$48,914 |
| 3000 - Employee Benefits | \$53,820 | \$30,626 | 175.73% | \$102,087 | 52.72% | \$48,267 |
| 4000 - Supplies and Materials | \$5,076 | \$3,540 | 143.39% | \$11,800 | 43.02% | \$6,724 |
| 5000 - Other Operating Expenses and Services | \$44,760 | \$97,999 | 45.67% | \$326,662 | 13.7% | \$281,902 |
| 6000 - Capital Outlay | \$0 | \$0 | 100% | \$0 | 100% | \$0 |
| 7000 - Other Outgo | \$0 | \$0 | 100% | \$0 | 100% | \$0 |
| Indirect Costs | \$13,623 | \$8,524 | 159.82% | \$28,414 | 47.94% | \$14,791 |
| Totals | \$317,258 | \$254,276 | 124.77% | \$847,587 | 37.43% | \$530,329 |

Additional Comments

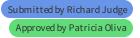
In Quarter 1 SCOE/CAERC facilitated consortium-wide meetings - for specific purposes regarding 3-Year Plan, business, resources, strategies, and planning, data and accountability, budget, marketing, and transitions. SCOE/CAERC staff processed purchasing for CASAS Tops Enterprise licenses, paper tests, e-tests, and record fees. CAERC/SCOE staff worked with members to create Fact Sheets for 2020-21 program year.

Allocation Year 2019-20 Closeout

I have reviewed the fiscal reports for my agency and confirmed that all funds for this allocation year have been spent.

2019-20 Reverted Funds:

San Juan Unified 2021-22 Q2



| Object Code | Year to Date (YTD) Expenditure | YT D Forecast | % Expended of YTD Forecast | Project Budget | % Expended of Project Budget | Budget Remaining |
|---|-----------------------------------|------------------|----------------------------|-------------------|------------------------------|---------------------|
| 1000 - Instructional Salaries | \$272,727 | \$183,387 | 148.72% | \$733,548 | 37.18% | \$460,821 |
| 2000 - Non-Instructional Salaries | \$91,559 | \$61,996 | 147.69% | \$247,984 | 36.92% | \$156,425 |
| 3000 - Employee Benefits | \$115,867 | \$100,530 | 115.26% | \$402,118 | 28.81% | \$286,251 |
| 4000 - Supplies and Materials | \$30,263 | \$43,246 | 69.98% | \$172,984 | 17.49% | \$142,721 |
| 5000 - Other Operating Expenses and Services | \$158,560 | \$60,780 | 260.88% | \$243,120 | 65.22% | \$84,560 |
| 6000 - Capital Outlay | \$0 | \$0 | 100% | \$0 | 100% | \$0 |
| 7000 - Other Outgo | \$93,476 | \$23,369 | 400% | \$93,476 | 100% | \$0 |
| Indirect Costs | \$0 | \$16,913 | 0% | \$67,652 | 0% | \$67,652 |
| Totals | \$762,452 | \$490,221 | 155.53% | \$1,960,882 | 38.88% | \$1,198,430 |

Additional Comments

With the end of Quarter 2, as had been anticipated, our delay in starting several classes until mid-fall has now been accounted for and brought us to within acceptable spending thresholds for this point in the year. With the start of the Spring term and the last two quarters of the program year, we will continue to add classes as enrollment increases across a variety of programs. We will also increase support services such on-site childcare for students with children, and additional para-professional staff. We also look forward to having some funds available to have another summer program, albeit limited in offerings for ESL, ASE and CTE.

Allocation Year 2019-20 Closeout

I have reviewed the fiscal reports for my agency and confirmed that all funds for this allocation year have been spent.

2019-20 Reverted Funds:

Twin Rivers Unified 2021-22 Q2

Submitted by Tanya Praest Approved by Patricia Oliva

| Object Code | Year to Date (YT D) Expenditure | YT D Forecast | % Expended of YTD Forecast | Project Budget | % Expended of Project Budget | Budget Remaining |
|---|------------------------------------|------------------|----------------------------|-------------------|------------------------------|---------------------|
| 1000 - Instructional Salaries | \$439,486 | \$494,492 | 88.88% | \$1,648,306 | 26.66% | \$1,208,820 |
| 2000 - Non-Instructional Salaries | \$318,193 | \$337,720 | 94.22% | \$1,125,732 | 28.27% | \$807,539 |
| 3000 - Employee Benefits | \$290,313 | \$275,895 | 105.23% | \$919,651 | 31.57% | \$629,338 |
| 4000 - Supplies and Materials | \$52,738 | \$69,000 | 76.43% | \$230,000 | 22.93% | \$177,262 |
| 5000 - Other Operating Expenses and Services | \$165,612 | \$91,002 | 181.99% | \$303,341 | 54.6% | \$137,729 |
| 6000 - Capital Outlay | \$0 | \$0 | 100% | \$0 | 100% | \$0 |
| 7000 - Other Outgo | \$300,000 | \$90,000 | 333.33% | \$300,000 | 100% | \$0 |
| Indirect Costs | \$63,317 | \$67,905 | 93.24% | \$226,350 | 27.97% | \$163,033 |
| Totals | \$1,629,659 | \$1,426,014 | 114.28% | \$4,753,380 | 34.28% | \$3,123,721 |

Additional Comments

During the second quarter of FY 2021/22, Twin Rivers Adult School (TRAS) offered courses in English as a Second Language (ESL), Adult Basic Education (ABE), GED Preparation, High School Completion (HSC) and Career Technical Education (CTE). On campus classes continued during this quarter. All members of our staff continue to do everything they can to meet the educational needs of all students.

Allocation Year 2019-20 Closeout

I have reviewed the fiscal reports for my agency and confirmed that all funds for this allocation year have been spent.

2019-20 Reverted Funds:

Washington Unified 2021-22 Q2

Submitted by Dr. Jay Berns Ed.D. Approved by Patricia Oliva

| Object Code | Year to Date (YTD) Expenditure | YT D Forecast | % Expended of YTD Forecast | Project Budget | % Expended of Project Budget | Budget Remaining |
|---|-----------------------------------|------------------|----------------------------|-------------------|---------------------------------------|---------------------|
| 1000 - Instructional Salaries | \$91,642 | \$54,084 | 169.44% | \$180,279 | 50.83% | \$88,637 |
| 2000 - Non-Instructional Salaries | \$14,052 | \$8,462 | 166.07% | \$28,205 | 49.82% | \$14,153 |
| 3000 - Employee Benefits | \$35,401 | \$22,130 | 159.97% | \$73,767 | 47.99% | \$38,366 |
| 4000 - Supplies and Materials | \$8,212 | \$52,127 | 15.75% | \$173,755 | 4.73% | \$165,543 |
| 5000 - Other Operating Expenses and Services | \$36,086 | \$36,103 | 99.95% | \$120,343 | 29.99% | \$84,257 |
| 6000 - Capital Outlay | \$0 | \$0 | 100% | \$0 | 100% | \$0 |
| 7000 - Other Outgo | \$0 | \$8,645 | 0% | \$28,817 | 0% | \$28,817 |
| Indirect Costs | \$9,270 | \$0 | 100% | \$0 | 100% | -\$9,270 |
| Totals | \$194,663 | \$181,550 | 107.22% | \$605,166 | 32.17% | \$410,503 |

Additional Comments

During Q2 WAS has offered English as a Second Language/ESL, High School Diploma, High School Equivalency/GED, and Pre-Apprenticeship Construction/PACT. WAS is looking to develop a para educator class to meet the ongoing need of these positions in the Washington Unified School District. Classes are offered in person. The WAS staff continues to look for ways to support students through continuous outreach

Allocation Year 2019-20 Closeout

I have reviewed the fiscal reports for my agency and confirmed that all funds for this allocation year have been spent.

2019-20 Reverted Funds:



2022 © California Community Colleges NOVA Site Version: 4.46.7